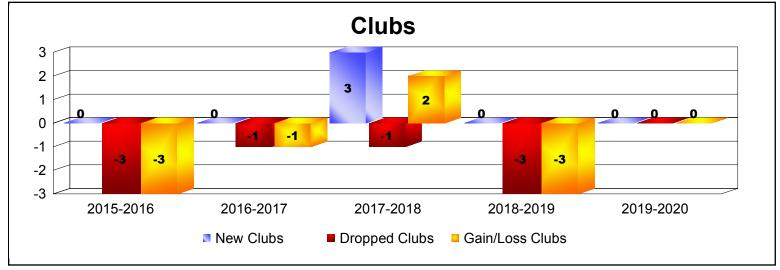
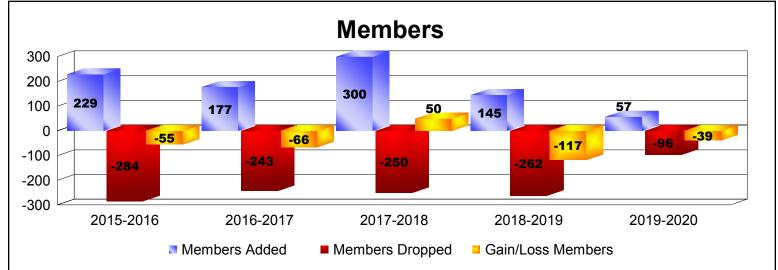
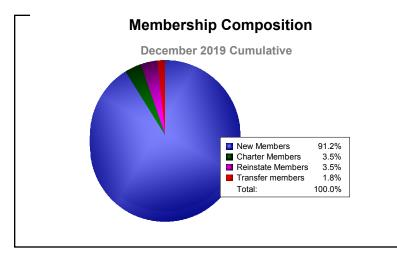
District LB 3

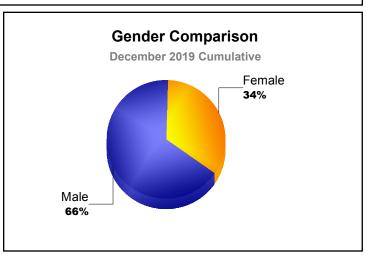
As of December 2019 Cumulative

Year	New Clubs	Dropped Clubs	Gain/ Loss Clubs	New Members	Charter Members	Reinstate Members	Transfer Members	Total Member Added	Total Members Dropped	Gain/ Loss Members
2015-2016	0	-3	-3	203	8	15	3	229	-284	-55
2016-2017	0	-1	-1	171	0	6	0	177	-243	-66
2017-2018	3	-1	2	207	84	6	3	300	-250	50
2018-2019	0	-3	-3	129	6	5	5	145	-262	-117
2019-2020	0	0	0	52	2	2	1	57	-96	-39
Average	1	-2	-1	152	20	7	2	182	-227	-45









MBR0065 Page 1 of 1 1/6/2020 4:32:05AM